

# **FACT SHEET**

## MANULIFE DANA SYARIAH SUKUK INDONESIA - USD

FEB 2023

#### **Investment Objective**

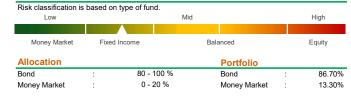
To provide competitive returns by investing in Sukuk and/or Government Sharia Sukuk and/or sharia commercial securities with a maturity of 1 (one) year or which are based on Islamic Principle with investment returns free of elements of riba, gharar and gambling.

#### **Fund Information**

Inception Date USD 0.0673 Inception Price USD 3,489,512.62 Fund Size 50,829,749.34 Number of unit USD 0.0687 Net Asset Value/Unit 4) **Fund Currency** USD Type of fund Fixed Income Valuation Daily Custodian Bank Citibank N.A 1.50% Annual Management Fee Bloombera Code MLDSSILLLI

Fund Manager : PT Manulife Aset Manajemen Indonesia

#### **Risk Classification**

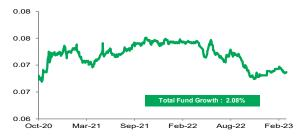


#### Note

- 1) Annualized (1 year = 365 days) and using compound method (for products that have been more than one year old since inception).
- 2) The benchmark is net after tax of average 1-month mudharabah deposit's revenue sharing + 2% in USD
- 3) Based on GICS (Global Industrials Classification Standard).
- The Net Asset Value / Unit has calculated the costs, including fees related to transaction and transaction settlement as well as administration and recording.

#### Performance Since Inception

#### **Monthly Performance Last 3 Years**





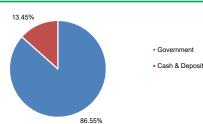
#### **Fund Performance**

Performance in USD per (28/02/23)											
	1 mo	3 mo	6 mo	YTD	1 yr	3 yr <sup>1)</sup>	5 yr <sup>1)</sup>	Since Inception 1)			
MDSSI (USD)	-0.87%	0.88%	-4.45%	-0.29%	-7.41%	n/a	n/a	0.86%			
BM <sup>2)</sup>	-1.67%	3.90%	-0.99%	3.59%	-2.74%	n/a	n/a	2.64%			

Yearly Performance											
	2022	2021	2020	2019	2018	2017	2016	2015			
MDSSI (USD)	-7.76%	3.01%	n/a	n/a	n/a	n/a	n/a	n/a			
BM <sup>2)</sup>	-6.29%	3.02%	n/a	n/a	n/a	n/a	n/a	n/a			

### Top Holdings\* & Sector Allocation<sup>3)</sup>

Time Deposit - Bank CIMB Niaga Syariah Eurobonds Indonesia, 2024-2 Eurobonds Indonesia, 2025-2 Eurobonds Indonesia, 2026-2 Eurobonds Indonesia, 2027 Eurobonds Indonesia, 2029-2 Eurobonds Indonesia, 2030-3 Eurobonds Indonesia, 2032-2



### \*Non Affiliates

## **Investment Manager Commentary**

The bond market was volatile in February as the stronger-than-expected US economic data, specifically with the nonfarm payrolls increased by 517,000 above consensus expectation of 187,000, was one of the main culprits of the rising US Treasury and Indonesia government bond yield. The market recalibrate their expectation, acknowledging that Fed terminal rate can be higher than previously expected. Despite the rising bond yields, the Indonesia bond yield movement was rather resilient as it only rose about 19bps compared to the UST yield increase of 41bps. Domestic factors continued to be the primary support of the bond market's resiliency. Domestic investors such as banks, insurance and pension funds were the major supporters this month on the back of continuous ample liquidity. Meanwhile foreign investors halted their inflows given volatile global sentiments. In February, Bank Indonesia paused its rate hie cycle and maintain benchmark rate at 5.75%, stated that no further rate hike is necessary to contain inflation.

Disclaimer: This report is prepared by PT Asuransi Jiwa Manulife Indonesia only for information purposes and not to be used as a sales offering or proposal. Although this report has been prepared meticulously, PT Asuransi Jiwa Manulife Indonesia does not guarantee its accuracy, sufficiency or completeness, and is not responsible for any consequences arising from any actions which are based on the information stated herein. Investments in capital market instruments are subject to various risks which include, but not limited to, market risk, credit risk, interest rate risk, exchange rate risk (particularly in Fund which has allocation in offshore investment instruments in different currencies than the Fund's currency), liquidity risk and other risks which could result in performance volatility. Therefore, the performance of this Fund is not guaranteed, the unit price of each Fund may go up or down and past performance does not necessarily indicative of future performance.

#### Manulife Indonesi

Established in 2015, PT Asuransi Jiwa Manulife Indonesia (Manulife Indonesia) is part of Manulife Financial Corporation Group, a Canadian financial services group that operates in Asia, Canada and the United States Manulife Indonesia offers a wide range of financial services, including life insurance, accident and health insurance, investment and pension plans to individual customers and group clients in Indonesia. Through a network of almost 11,000 employees and professional agents spread across more than 25 sales offices. Manulife Indonesia serves more than 2 million customers in Indonesia.

PT Asuransi Jiwa Manulife Indonesia are licensed and supervised by the Otoritas Jasa Keuangan (OJK). To learn more about Manulife Indonesia, follow us on Facebook, Twitter, Instagram, YouTube, or visit www.manulife.co.id.









