

FACT SHEET

MANULIFE DANA EKUITAS GLOBAL DOLLAR

OCT 2020

Investment Objective

To achieve long term capital growth by investing mainly in offshore instruments consist of 80%-100% in equity securities which are sold through public offerings and / or traded at the stock exchanges in the global market, and/or through mutual fund.

Fund Information

 Inception Date
 :
 12 Aug 19

 Fund Size
 :
 USD 3,352,699.10

Fund Currency : USD
Type of fund : Equity
Valuation : Daily

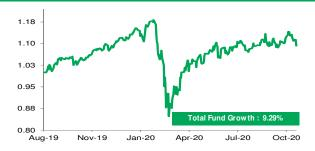
Custodian Bank : Bank DBS Indonesia

Annual Management Fee : 2.50%

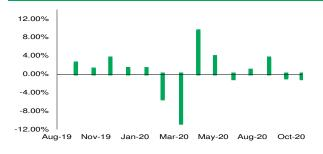
Net Asset Value/Unit 3) : USD 1.0929

Bloomberg Code : MANLIGD IJ


Performance Since Inception



Monthly Performance Last 3 Years



Risk Classification



Top 5 Holdings

1 BNY Mellon Global Funds PLC

Fund Performance

Performance in USD per (27/10/20)								
	1 mo	3 mo	6 mo	YTD	1 yr	3 yr ¹⁾	5 yr ¹⁾	Since Inception 1)
MDEGD	-1.03%	1.52%	5.18%	-1.66%	3.01%	N/A	n/a	7.61%
BM ²⁾	0.61%	3.03%	6.83%	-3.20%	2.21%	n/a	n/a	6.78%
Yearly Performance								
	2019	2018	2017	2016	2015	2014	2013	2012
MDEGD	n/a	n/a	n/a	n/a	n/a	n/a	n/a	n/a
BM ²⁾	n/a	n/a	n/a	n/a	n/a	n/a	n/a	n/a

Note

- Annualized (1 year = 365 days) and using compound method (for products that have been more than one year old since inception).
- 2) The benchmark is MSCI World Index NR.
- 3) The Net Asset Value / Unit has calculated the costs, including fees related to transaction and transaction settlement as well as administration and recording.

Investment Manager Commentary

Global equity market was volatile in October amid rising Covid-19 case and uncertainty ahead of US election in early November. Europe and US reported rising Covid-19 cases in October that pushed some countries to tighten social restriction, which may affect recovery process. The market was also concerned by lengthy negotiation for additional US fiscal stimulus. The Fed commented repeatedly that additional stimulus is needed to support further US recovery. On the positive note, China economy grew 4.9% YoY in Q3-2020, up from 3.2% in Q2-2020. This indicates recovery momentum remains strong in China. Overall, MSCI World index fell 2.06% in October.

Disclaimer: This report is prepared by PT Asuransi Jiwa Manulife Indonesia only for information purposes and not to be used as a sales offering or proposal. Although this report has been prepared meticulously, PT Asuransi Jiwa Manulife Indonesia does not guarantee its accuracy, sufficiency or completeness, and is not responsible for any consequences arising from any actions which are based on the information stated herein. Investments in capital market instruments are subject to various risks which include, but not limited to, market risk, credit risk, interest rate risk, exchange rate risk (particularly in Fund which has allocation in offshore investment instruments in different currencies than the Fund's currency), liquidity risk and other risks which could result in performance volatility. Therefore, the performance of this Fund is not guaranteed, the unit price of each Fund may go up or down and past performance does not necessarily indicative of future performance.

Manulife Indonesi

Established in 1985, P1 Asuransi Jiwa Manulife Indonesia (Manulife Indonesia) is part of Manulife Financial Corporation Group, a Canadian financial services group that operates in Asia, Canada and the United States. Manulife Indonesia offers a wide range of financial services, including life insurance, accident and health insurance, investment and pension plans to individual customers and group clients in Indonesia. Through a network of more than 9,000 employees and professional agents spread across 25 sales offices, Manulife Indonesia serves more than 2 million customers in Indonesia.

PT Asuransi, Jiwa Manulife Indonesia is registered and supervised by the Otoritas Jasa Keuangan (OJK). To learn more about Manulife Indonesia, follow us on Facebook, Twitter, Instagram, YouTube, or vis









