

GSP DANA BERIMBANG (GSPDB)*

JUN 2025

To provide capital growth and a steady stream of income by investing in diversified portfolio of money market, fixed income securities including sovereign and state-backed obligations, and publicly listed Indonesian equities

Fund Information

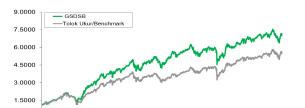
Inception Date 5 Sep 05 Inception Price IDR 1,000.00 Fund Size IDR 410.83 bn 57,977,155.46 Number of unit IDR 7,086.12 Net Asset Value/Unit 3) Fund Currency IDR Type of fund Balanced Valuation Daily Custodian Bank Citibank, NA

Fund Manager PT Manulife Aset Manajemen Indonesia

Risk classification is based on type of fund.

Low			Mid		High
Money Market	Fixed Income		Balanced		Equity
Investment Allocation			Portfolio per (3		
Equity	:	0 - 75 %	Equity	:	44.27%
Bond	:	0 - 60 %	Government Bond	:	42.62%
Money Market	:	0 - 50 %	Corporate Bond	:	0.00%
			Money Market	:	13.11%

- 1) Annualized and using compound method (for products more than one year since inception).
- 2) Benchmark: 60% IHSG + 40% BINDO Index.
- 3) The Net Asset Value / Unit has calculated the costs, including fees related to transaction and transaction settlement as well as administration and recording.
- *) Fund name effective starting 9 May 2022, previously GSP DANA Stock BERIMBANG (GSPDSB).



Sep-17





Top Holdings* & Sector Allocation

Mutual Fund - Manulife Obligasi Negara Indonesia II Kelas I1

Time Deposit - Bank CIMB Niaga

Stock - Amman Mineral Internasional PT

Stock - Astra International Tbk PT

Stock - Bank Central Asia Tbk PT Stock - Bank Mandiri Persero Tbk PT

Stock - Bank Negara Indonesia Persero Tbk PT

Stock - Bank Rakyat Indonesia Persero Tbk PT

Nov-09

Stock - Barito Pacific Tbk PT

Stock - Chandra Asri Pacific Tbk PT

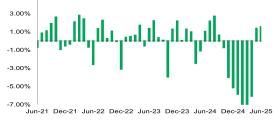
Stock - Deposito - Bank CIMB Niaga

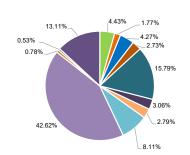
Stock - Medikaloka Hermina Tbk PT Stock - Mitra Keluarga Karyasehat Tbk PT

Stock - Telkom Indonesia Persero Tbk PT



0.0000





- Communication Services
- Consumer Discretionary
- Consumer Staples
- Energy
- Financials
- Health Care
- Industrials
- Materials
- Reksadana
- Real Estate Utilities
- Cash & Deposits

Performance in IDR per (30/06/25)								
	1 mo	3 mo	6 mo	YTD	1 yr	3 yr ¹⁾	5 yr ¹⁾	Since Inception 1)
GSPDB	-1.01%	7.17%	1.55%	1.55%	1.11%	2.88%	6.43%	10.38%
Bm 2)	-1.63%	5.41%	1.18%	1.18%	2.66%	3.36%	7.65%	9.00%

1 year = 365 days

Yearly Performance								
	2025-YTD	2024	2023	2022	2021	2020	2019	2018
GSPDB	1.55%	-0.68%	6.16%	5.44%	3.56%	2.18%	6.30%	-7.31%
D == 2)	1 18%	0.36%	7 27%	4.06%	8 22%	2 83%	6 71%	-2 30%

Disclaimer: This report is prepared by PT Asuransi Jiwa Manulife Indonesia only for information purposes and not to be used as a sales offering or proposal. Although this report has been prepared meticulously, PT Asuransi Jiwa Manulife Indonesia does not guarantee its accuracy, sufficiency or completeness, and is not responsible for any consequences arising from any actions which are based on the information stated herein. Investments in capital market instruments are subject to various risks which include, but not limited to, market risk, credit risk, interest rate risk, exchange rate risk (particularly in Fund which has allocation in offshore investment instruments in different currencies than the Fund's currency), liquidity risk and other risks which could result in performance volatility. Therefore, the performance of this Fund is not guaranteed, the unit price of each Fund may go up or down and past performance does not necessarily indicative of future performance.

Fund Statistic









