III Manulife

FACT SHEET

GSP DANA PASAR UANG RUPIAH (GSPDPUR)*

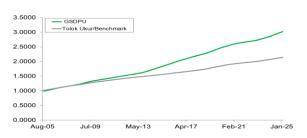
JAN 2025


Investment Objective

To achieve a high current income while ensuring capital preservation, maintaining a high degree of liquidity and minimizing investment risk.

Fund Information		
Inception Date	:	19 Jun 05
Inception Price	:	IDR 1,000.00
Fund Size	:	IDR 2.19 tn
Number of unit	:	724,369,450.96
Net Asset Value/Unit 3)	:	IDR 3,023.91
Fund Currency	:	IDR
Type of fund	:	Money Market
Valuation	:	Daily
Custodian Bank	:	Citibank, NA
Fund Manager	:	PT Manulife Aset Manajemen Indonesia

Performance Since Inception





					- /
Money Market	:	100%	Money Market	:	100.00%

Note

0.60%

1) Annualized and using compound method (for products more than one year since inception)

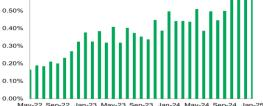
2) Benchmark: Net after tax of average 3-months IDR Time Deposit's interest rates.

3) The Net Asset Value / Unit has calculated the costs, including fees related to transaction and transaction settlement as well as administration and recording.

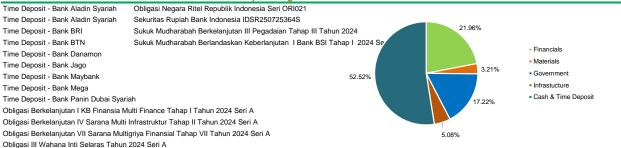
Monthly Performance Last 3 Years

*) Fund name effective starting 9 May 2022, previously GSP Dana Pasar Uang (GSPDPU).





Top Holdings* & Sector Allocation



*Non Affiliates

Fund Statistic

Performance in IDR per (31/01/25)					Yearly Performance												
	1 mo	3 mo	6 mo	YTD	1 yr	3 yr ¹⁾	5 yr ¹⁾	Since Inception 1)		2025-YTD	2024	2023	2022	2021	2020	2019	2018
GSPDPUR	0.57%	1.39%	2.81%	0.57%	5.61%	4.29%	4.16%	5.80%	GSPDPUR	0.57%	5.53%	4.48%	2.51%	3.12%	5.20%	6.72%	5.32%
Bm ²⁾	0.30%	0.87%	1.73%	0.30%	3.44%	2.99%	3.02%	3.96%	Bm ²⁾	0.30%	3.43%	3.18%	2.26%	2.50%	3.82%	4.88%	3.72%

1 year = 365 days

Disclaimer: This report is prepared by PT Asuransi Jiwa Manulife Indonesia only for information purposes and not to be used as a sales offering or proposal. Although this report has been prepared meticulously, PT Asuransi Jiwa Manulife Indonesia does not guarantee its accuracy, sufficiency or completeness, and is not responsible for any consequences arising from any actions which are based on the information stated herein. Investments in capital market instruments are subject to various risks which include, but not limited to, market risk, credit risk, interest rate risk, exchange rate risk (particularly in Fund which has allocation in offshore investment instruments in different currencies than the Fund's currency), liquidity risk and other risks which could result in performance volatility. Therefore, the performance of this Fund is not guaranteed, the unit price of each Fund may go up or down and past performance does not necessarily indicative of future performance

tablished in 1985. PT Asu

sia (Manulife Indonesia) is part of Manulife Financial Corporation Group, a Canadian fina rates in Asia. Canada and the United Stat nadian financial services group that operates in Asia, Canada and the United sion plans to individual customers and group clients in Indonesia. Through a ne ore than 30 sales offices. Manulife Indonesia serves around 2 million customers in Indonesia si Jiwa Manulife Ind sia are licensed and supervised by the Otoritas Jasa Keuangan (OJK). To learn more about Manulife Indonesia, follow us on Facebook, Twitter, Instagram, YouTube, or visit

(Manulife_ID

Manulife Indonesia

@Manulife_ID

() www.manulife.co.id

(f) Manulife Indonesia