

GSP DANA BERIMBANG (GSPDB)*

FEB 2025

To provide capital growth and a steady stream of income by investing in diversified portfolio of money market, fixed income securities including sovereign and state-backed obligations, and publicly listed Indonesian equities


Fund Information

Inception Date IDR 1,000.00 Inception Price Fund Size IDR 388.12 bn 93,056,047.03 Number of unit IDR 6.541.33 Net Asset Value/Unit 3) Fund Currency Type of fund Balanced Valuation Daily Custodian Bank Citibank, NA

Fund Manager PT Manulife Aset Manajemen Indonesia

Risk Classification

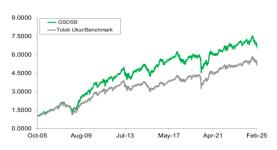
Risk classification is based on type of fund.



- 1) Annualized and using compound method (for products more than one year since inception)
- 2) Benchmark: 60% IHSG + 40% BINDO Index.
- 3) The Net Asset Value / Unit has calculated the costs, including fees related to transaction and transaction settlement as well as administration and recording.
- *) Fund name effective starting 9 May 2022, previously GSP DANA Stock BERIMBANG (GSPDSB).

Performance Since Inception

Monthly Performance Last 3 Years





Top Holdings* & Sector Allocation

Stock - United Tractors Tbk PT

Mutual Fund - Manulife Obligasi Negara Indonesia II Kelas I1 Stock - Sumber Alfaria Trijaya Tbk PT Time Deposit - Bank BTN Stock - Telkom Indonesia Persero Tbk PT Stock - Triputra Agro Persada PT

Time Deposit - Bank Mega Stock - Amman Mineral Internasional PT

Stock - Astra International Tbk PT

Stock - Bank Central Asia Tbk PT

Stock - Bank Negara Indonesia Persero Tbk PT

Stock - Bank Rakyat Indonesia Persero Tbk PT

Stock - Chandra Asri Pacific Tbk PT

Stock - Charoen Pokphand Indonesia Tbk PT

Stock - Daya Intiguna Yasa Tbk PT

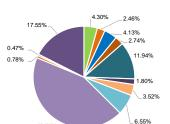
Stock - Indofood Sukses Makmur Tbk PT

Stock - Indosat Tbk PT

Stock - Kalbe Farma Tbk PT

Stock - Medikaloka Hermina Tbk PT

*Non Affiliates



- Consumer Discretionary
- Consumer Staples
- Energy
- Health Care
- Industrials
- Materials Reksadana
- Real Estate Utilities
- Cash & Deposits

Performance in IDR per (28/02/25)									
	1 mo	3 mo	6 mo	YTD	1 yr	3 yr 1)	5 yr ¹⁾	Since Inception ¹	
GSPDB	-5.55%	-7.36%	-11.05%	-6.26%	-8.11%	0.80%	3.30%	10.11%	
Bm 2)	-6.68%	-6.50%	-10.47%	-6.17%	-6.59%	0.65%	4.87%	8.74%	

Bm -	-6.68				
1 1/005-	265 dove				

Yearly Performance								
	2025-YTD	2024	2023	2022	2021	2020	2019	2018
GSPDB	-6.26%	-0.68%	6.16%	5.44%	3.56%	2.18%	6.30%	-7.31%
Bm 2)	-6.17%	0.36%	7.27%	4.06%	8.22%	2.83%	6.71%	-2.39%

Disclaimer: This report is prepared by PT Asuransi Jiwa Manulife Indonesia only for information purposes and not to be used as a sales offering or proposal. Although this report has been prepared with a scenario and a manufacture of the control of the include, but not limited to, market risk, credit risk, interest rate risk, exchange rate risk (particularly in Fund which has allocation in offshore investment instruments in different currencies than the Fund's currency), liquidity risk and other risks which could result in performance volatility. Therefore, the performance of this Fund is not guaranteed, the unit price of each Fund may go up or down and past performance does not necessarily indicative of future performance.

sia are licensed and supervised by the Otoritas Jasa Keuangan (OJK). To learn more about Manulife Indonesia, follow us on Facebook, Twitter, Instagram, YouTube, or visit







