

MANULIFE KARYAWAN SEJAHTERA (MKS)

SEP 2024

Investment Objective

To achieve a high current income while ensuring capital preservation, maintaining a high degree of liquidity and minimizing investment risk.

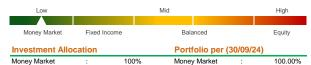
Fund Information

Inception Date Inception Price IDR 1,000.00 IDR 367.35 bn Fund Size 83.211.868.37 Number of unit IDR 4.414.59 Net Asset Value/Unit 3) Fund Currency IDR Type of fund Money Market Valuation Daily Custodian Bank Citibank, NA

Fund Manager : PT Manulife Aset Manajemen Indonesia

Risk Classification

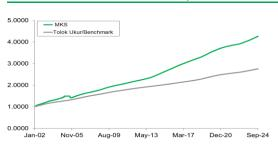
Risk classification is based on type of fund.



Note

- 1) Annualized and using compound method (for products more than one year since inception).
- 2) Benchmark: Net after tax of average 3-months IDR time deposit's interest rates.
- 3) The Net Asset Value / Unit has calculated the costs, including fees related to transaction and transaction settlement as well as administration and recording.

Performance Since Inception



Monthly Performance Last 3 Years



Top Holdings* & Sector Allocation

Time Deposit - Bank Aladin Syariah

Time Deposit - Bank Btn Time Deposit - Bank Cimb Niaga Time Deposit - Bank Jago

Time Deposit - Bank Maybank Indonesia

Time Deposit - Bank Panin Dubai Syariah

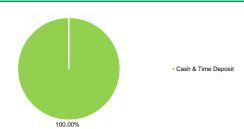
Time Deposit - Bank Pembangunan Daerah Jabar Dan Banten

Time Deposit - Bank Rakyat Indonesia

Obligasi Berkelanjutan VI Astra Sedaya Finance Tahap III Tahun 2024 Seri A

Obligasi Berkelanjutan VII Sarana Multigriya Finansial Tahap IV Tahun 2024 Seri A

Obligasi Berwawasan Lingkungan Berkelanjutan I Bank BRI Tahap III Tahun 2024 Seri A



*Non Affiliates

Fund Statistic

Performance in IDR per (30/09/24)								
	1 mo	3 mo	6 mo	YTD	1 yr	3 yr ¹⁾	5 yr ¹⁾	Since Inception 1)
MKS	0.48%	1.38%	2.62%	3.92%	5.16%	3.86%	4.18%	6.59%
Bm 2)	0.29%	0.87%	1.73%	2.56%	3.41%	2.86%	3.09%	4.56%

1	year =	365	days

Yearly Performance								
	2024-YTD	2023	2022	2021	2020	2019	2018	2017
MKS	3.92%	4.52%	2.52%	3.12%	5.20%	6.73%	5.32%	5.93%
Bm 2)	2.56%	3.18%	2.26%	2.50%	3.82%	4.88%	3.72%	3.15%

Disclaimer: This report is prepared by PT Asuransi Jiwa Manulife Indonesia only for information purposes and not to be used as a sales offering or proposal. Although this report has been prepared meticulously, PT Asuransi Jiwa Manulife Indonesia does not guarantee its accuracy, sufficiency or completeness, and is not responsible for any consequences arising from any actions which are based on the information stated herein. Investments in capital market instruments are subject to various risks which include, but not limited to, market risk, credit risk, interest rate risk, exchange rate risk (particularly in Fund which has allocation in offshore investment instruments in different currencies than the Fund's currency), liquidity risk and other risks which could result in performance volatility. Therefore, the performance of this Fund is not guaranteed, the unit price of each Fund may go up or down and past performance does not necessarily indicative of future performance.

Manulife Indonesia

Established in 1985, PT Asuransi Jiwa Manulife Indonesia (Manulife Indonesia) is part of Manulife Financial Corporation Group, a Canadian financial services group that operates in Asia, Canada and the United States. Manulife Indonesia offers a wide range of financial services, including life insurance, accident and health insurance, investment and pension plants to individual customers and group clients in Indonesia. Through a network of almost 11,000 employees and professional agents pread across more than 30 sales offices. Manulife Indonesia serves around 2 million customers in Indonesia.

PT Asuransi Jiwa Manulife Indonesia are licensed and supervised by the Otoritas Jasa Keuangan (OJK). To learn more about Manulife Indonesia, follow us on Facebook, Twitter, Instagram, YouTube, or visit









