# FACT SHEET

# GSP DANA BERIMBANG (GSPDB)\*

SEP 2024

Hiał

#### Investment Objective

**Fund Information** Inception Date

Net Asset Value/Unit 3) Fund Currency

Inception Price Fund Size

Number of unit

Type of fund

Custodian Bank

Fund Manager

Valuation

To provide capital growth and a steady stream of income by investing in diversified portfolio of money market, fixed income securities including sovereign and state-backed obligations, and publicly listed Indonesian equities

> 5 Sep 05 IDR 1,000.00

IDR 430.98 bn 91,176,039.51

IDR 7.400.79

Balanced

Citibank, NA

PT Manulife Aset Manajemen Indonesia

IDR

Dailv

### **Risk Classification**

#### Risk classification is based on type of fund. Low

| LOW             |        | INIG     |                          |        |        |  |  |  |  |
|-----------------|--------|----------|--------------------------|--------|--------|--|--|--|--|
|                 |        |          |                          |        |        |  |  |  |  |
| Money Market    | Fixed  | Income   | Balanced                 | Equity |        |  |  |  |  |
| Investment Allo | cation |          | Portfolio per (30/09/24) |        |        |  |  |  |  |
| Equity          | :      | 0 - 75 % | Equity                   | :      | 53.15% |  |  |  |  |
| Bond            | :      | 0 - 60 % | Government Bond          | :      | 39.44% |  |  |  |  |
| Money Market    | :      | 0 - 50 % | Corporate Bond           | :      | 0.00%  |  |  |  |  |
|                 |        |          | Money Market             | :      | 7.41%  |  |  |  |  |
| Note            |        |          |                          |        |        |  |  |  |  |

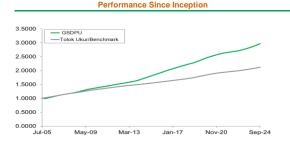
Mid

1) Annualized and using compound method (for products more than one year since inception) 2) Benchmark: 60% IHSG + 40% BINDO Index.

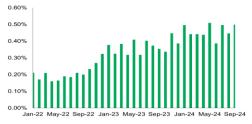
3) The Net Asset Value / Unit has calculated the costs, including fees related to transaction and

transaction settlement as well as administration and recording.

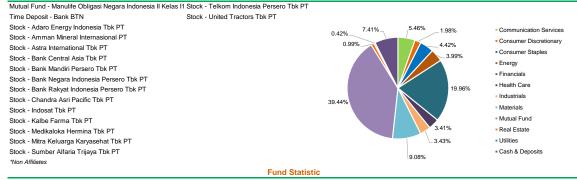
\*) Fund name effective starting 9 May 2022, previously GSP DANA Stock BERIMBANG (GSPDSB).



## **Monthly Performance Last 3 Years**



#### **Top Holdings\* & Sector Allocation**



| Performance in IDR per (30/09/24) |        |       |       |       |       | Yearly Performance |                    |                       |                  |          |       |       |       |       |       |        |        |
|-----------------------------------|--------|-------|-------|-------|-------|--------------------|--------------------|-----------------------|------------------|----------|-------|-------|-------|-------|-------|--------|--------|
|                                   | 1 mo   | 3 mo  | 6 mo  | YTD   | 1 yr  | 3 yr <sup>1)</sup> | 5 yr <sup>1)</sup> | Since<br>Inception 1) |                  | 2024-YTD | 2023  | 2022  | 2021  | 2020  | 2019  | 2018   | 2017   |
| GSPDB                             | 0.63%  | 5.60% | 2.95% | 5.34% | 4.71% | 6.03%              | 4.82%              | 11.06%                | GSPDB            | 5.34%    | 6.16% | 5.44% | 3.56% | 2.18% | 6.30% | -7.31% | 12.39% |
| Bm <sup>2)</sup>                  | -0.58% | 5.72% | 3.89% | 4.57% | 8.61% | 6.47%              | 5.97%              | 9.54%                 | Bm <sup>2)</sup> | 4.57%    | 7.27% | 4.06% | 8.22% | 2.83% | 6.71% | -2.39% | 18.00% |

1 year = 365 days

Disclaimer: This report is prepared by PT Asuransi Jiwa Manulife Indonesia only for information purposes and not to be used as a sales offering or proposal. Although this report has been prepared by FT Astransi Jiwa Manulife Indonesia does not guarantee its accuracy, sufficiency or completeness, and is not responsible for any consequences arising from any actions which are based on the information stated herein. Investments in capital market instruments are subject to various risks which include, but not limited to, market risk, credit risk, interest rate risk, exchange rate risk (particularly in Fund which has allocation in offshore investment instruments in different currencies than the Fund's currency), liquidity risk and other risks which could result in performance volatility. Therefore, the performance of this Fund is not guaranteed, the unit price of each Fund may go up or down and past performance does not necessarily indicative of future performance.

Manulife Indonesia nancial Corporation Group, a Canadian financial services group that operates in Asia, Canada and the United Stat th insurance, investment and pension plans to individual customers and group clients in Indonesia. Through a netwo uransi Jiwa Mar nulife Indonesia are licensed and supervised by the Otoritas Jasa Keuangan (OJK). To learn more about Manulife Indonesia, follow us on Facebook, Twitter, Instagram, YouTube, or visit

(
www.manulife.co.id

Manulife Indonesia

Manulife\_ID

Manulife\_ID

Manulife\_ID

Manulife Indonesia