

# GSP DANA PASAR UANG SEJAHTERA (GSPDPUS)\*

**JUN 2024** 

#### **Investment Objective**

To provide financial investments that will ensure capital preservation and are in accordance with the Sharia Islam principles from recognized Islamic financial instruments.

## **Fund Information**

Inception Date 18 Aug 05 Inception Price IDR 1,000.00 IDR 245.96 bn Fund Size 58.404.062.33 Number of unit Net Asset Value/Unit 3) IDR 2.728.12 Fund Currency IDR Type of fund Money Market Valuation Daily Custodian Bank Citibank, NA

Fund Manager : PT Asuransi Jiwa Manulife Indonesia

#### **Risk Classification**

Risk classification is based on type of fund.



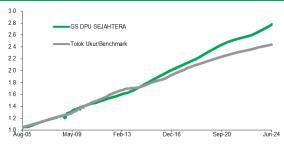
Investment Allocation Portfolio per (28/06/24)

Bond : 0 - 20% Money Market : 100.00% Money Market : 80 - 100%

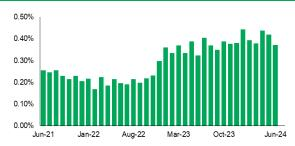
#### Note

- 1) Annualized and using compound method (for products more than one year since inception).
- 2) Benchmark: Net after tax of average 3-month mudharabah deposit's revenue sharing
- 3) The Net Asset Value / Unit has calculated the costs, including fees related to transaction and transaction settlement as well as administration and recording.
- \*) Fund name effective starting 9 May 2022, previously GSP DANA SYARIAH (GSPDS).

#### **Performance Since Inception**

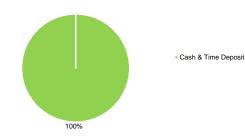


#### **Monthly Performance Last 3 Years**



## Top Holdings\* & Asset Allocation

Time Deposit - Bank BTN Syariah
Time Deposit - Bank CIMB Niaga Syariah
Time Deposit - Bank Danamon Syariah
Time Deposit - Bank Maybank Indonesia Syariah
Time Deposit - Bank Panin Dubai Syariah
Time Deposit - Bank Permata Syariah
Time Deposit - Bank Syariah Indonesia



#### \*Non Affiliates

# **Fund Statistic**

Performance in IDR per (28/06/24)									
	1 mo	3 mo	6 mo	YTD	1 yr	3 yr <sup>1)</sup>	5 yr <sup>1)</sup>	Since Inception 1)	
GSPDPUS	0.36%	1.21%	2.42%	2.42%	4.72%	3.55%	4.00%	5.46%	
Bm 2)	0.15%	0.49%	0.97%	0.97%	2.03%	2.25%	2.62%	4.72%	

Bm <sup>2)</sup>	0.15%	0.49%	0.97%	0.97%	2.03%	2.25%	2.62%	4.72%
1 year = 365 days								

Yearly Performance									
	2024-YTD	2023	2022	2021	2020	2019	2018	2017	
GSPDPUS	2.42%	4.72%	2.49%	3.07%	4.82%	5.91%	5.09%	5.16%	
Bm <sup>2)</sup>	0.97%	2.03%	2.17%	2.69%	3.17%	3.61%	4.01%	5.11%	

Disclaimer: This report is prepared by PT Asuransi Jiwa Manulife Indonesia only for information purposes and not to be used as a sales offering or proposal. Although this report has been prepared meticulously, PT Asuransi Jiwa Manulife Indonesia does not guarantee its accuracy, sufficiency or completeness, and is not responsible for any consequences arising from any actions which are based on the information stated herein. Investments in capital market instruments are subject to various risks which include, but not limited to, market risk, credit risk, interest rate risk, exchange rate risk (particularly in Fund which has allocation in offshore investment instruments in different currencies than the Fund's currency), liquidity risk and other risks which could result in performance volatility. Therefore, the performance of this Fund is not guaranteed, the unit price of each Fund may go up or down and past performance does not necessarily indicative of future performance.

#### Manulife Indonesi

Established in 1985, PT Asuransi Jiwa Manulife Indonesia (Manulife Indonesia) is part of Manulife Financial Corporation Group, a Canadian financial services group that operates in Asia, Canada and the United States. Manulife Indonesia offers a wide range of financial services, including life insurance, accident and health insurance, investment and pension plans to individual customers and group clients in Indonesia. Through a network of almost 11,000 employees and professional agents spread across more than 30 sales offices, Manulife Indonesia serves around 2 million customers in Indonesia.

PT Asuransi Jiwa Manulife Indonesia are licensed and supervised by the Otoritas Jasa Keuangan (OJK). To learn more about Manulife Indonesia, follow us on Facebook, Twitter, Instagram, YouTube, or visit www.manulife.co.id.









