

# GSP DANA BERIMBANG (GSPDB)\*

**AUG 2024** 

To provide capital growth and a steady stream of income by investing in diversified portfolio of money market, fixed income securities including sovereign and state-backed obligations, and publicly listed Indonesian equities

### **Fund Information**

Inception Date 5 Sep 05 Inception Price IDR 1,000.00 Fund Size IDR 431.76 bn 90,631,841.21 Number of unit IDR 7,354.19 Net Asset Value/Unit 3) Fund Currency IDR Type of fund Balanced Valuation Daily Custodian Bank Citibank, NA

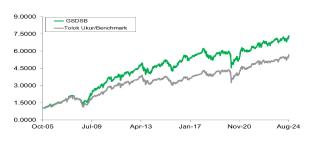
Fund Manager PT Manulife Aset Manajemen Indonesia

Risk classification is based on type of fund.

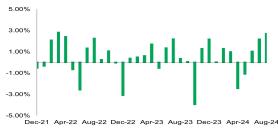
Low			Mid		High
Money Market	Fixed	Income	Balanced		Equity
Investment Allocation			Portfolio per (3	0/08/24	1)
Equity	:	0 - 75 %	Equity	:	53.12%
Bond	:	0 - 60 %	Government Bond	:	38.91%
Money Market	:	0 - 50 %	Corporate Bond	:	0.00%
			Money Market		7 97%

- 1) Annualized and using compound method (for products more than one year since inception).
- 2) Benchmark: 60% IHSG + 40% BINDO Index.
- 3) The Net Asset Value / Unit has calculated the costs, including fees related to transaction and transaction settlement as well as administration and recording.
- \*) Fund name effective starting 9 May 2022, previously GSP DANA SAHAM BERIMBANG (GSPDSB).

### **Performance Since Inception**







## Top Holdings\* & Sector Allocation

Mutual Fund - Manulife Obligasi Negara Indonesia II Kelas I1 Stock - United Tractors Tbk PT

Time Deposit - Bank BTN

Stock - Amman Mineral Internasional PT

Stock - Bank Mandiri Persero Tbk PT

Stock - Bank Negara Indonesia Persero Tbk PT

Stock - Bank Rakyat Indonesia Persero Tbk PT

Stock - Chandra Asri Pacific Tbk PT

Stock - Kalbe Farma Tbk PT

Stock - Medikaloka Hermina Tbk PT

Stock - Sumber Alfaria Trijaya Tbk PT

\*Non Affiliates



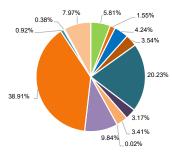
Stock - Astra International Tbk PT

Stock - Bank Central Asia Tbk PT

Stock - Indosat Tbk PT

Stock - Mitra Keluarga Karyasehat Tbk PT

Stock - Telkom Indonesia Persero Tbk PT



- Communication Services
- Consumer Discretionary
- Consumer Staples
- Energy
- Financials
- Health Care
- Industrials Information Technology
- Materials
- Mutual Fund
- Real Estate
- Utilities

### **Fund Statistic**

Performance in IDR per (30/08/24)								
	1 mo	3 mo	6 mo	YTD	1 yr	3 yr <sup>1)</sup>	5 yr <sup>1)</sup>	Since Inception 1)
GSPDB	2.70%	6.02%	3.31%	4.67%	4.13%	6.48%	4.40%	11.07%
Bm 2)	4.18%	7.21%	4.34%	5.19%	8.66%	7.13%	5.85%	9.61%
1 year = 365 days								

Yearly Performance								
	2024-YTD	2023	2022	2021	2020	2019	2018	2017
GSPDB	4.67%	6.16%	5.44%	3.56%	2.18%	6.30%	-7.31%	12.39%
Bm 2)	5.19%	7.27%	4.06%	8.22%	2.83%	6.71%	-2.39%	18.00%

Disclaimer: This report is prepared by PT Asuransi Jiwa Manulife Indonesia only for information purposes and not to be used as a sales offering or proposal. Although this report has been prepared meticulously, PT Asuransi Jiwa Manulife Indonesia does not guarantee its accuracy, sufficiency or completeness, and is not responsible for any consequences arising from any actions which are based on the information stated herein. Investments in capital market instruments are subject to various risks which include, but not limited to, market risk, credit risk, interest rate risk, exchange rate risk (particularly in Fund which has allocation in offshore investment instruments in different currencies than the Fund's currency), liquidity risk and other risks which could result in performance volatility. Therefore, the performance of this Fund is not guaranteed, the unit price of each Fund may go up or down and past performance does not necessarily indicative of future performance.









