

GSP DANA PASAR UANG RUPIAH (GSPDPUR)*

JUN 2023

Investment Objective

To achieve a high current income while ensuring capital preservation, maintaining a high degree of liquidity and minimizing investment risk.


Fund Information

19 Jun 05 Inception Date Inception Price IDR 1,000.00 IDR 2.04 tn Fund Size Number of unit 733.374.764.39 IDR 2,785.20 Net Asset Value/Unit 3) Fund Currency IDR Type of fund Money Market Valuation Daily Custodian Bank Citibank, NA

Fund Manager PT Manulife Aset Manajemen Indonesia

Risk Classification

Risk classification is based on type of fund.



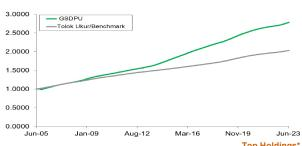
Money Market Money Market 100.00%

Note

- 1) Annualized and using compound method (for products more than one year since inception).
- 2) Benchmark: Net after tax of average 3-months IDR time deposit's interest rates.
- 3) The Net Asset Value / Unit has calculated the costs, including fees related to transaction and transaction settlement as well as administration and recording.
- *) Fund name effective starting 9 May 2022, previously GSP Dana Pasar Uang (GSPDPU).

Performance Since Inception

Monthly Performance Last 3 Years





Top Holdings* & Sector Allocation

Time Deposit - Bank BTN Syariah

Time Deposit - Bank CIMB Niaga Syariah Time Deposit - Bank Commonwealth

Time Deposit - Bank ICBC

Time Deposit - Bank Jabar

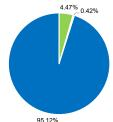
Time Deposit - Bank Jago

Time Deposit - Bank Mega Time Deposit - Bank Panin Dubai Syariah

Time Deposit - Bank UOB

Obligasi Berkelanjutan V Tower Bersama Infrastructure Tahap VI 2023





- Financials
- Cash & Time Deposit

*Non Affiliates

Fund Statistic

Performance in IDR per (27/06/23)								
	1 mo	3 mo	6 mo	YTD	1 yr	3 yr ¹⁾	5 yr ¹⁾	Since Inception 1)
GSPDPUR	0.31%	1.04%	2.13%	2.13%	3.56%	3.42%	4.47%	5.84%
Bm ²⁾	0.23%	0.75%	1.50%	1.50%	2.72%	2.67%	3.40%	4.01%

Bm 2)	0.23%	0.75%	1.50%	1.50%	2.72%	2.67%	3.40%	4.01%	
1 year = 365 days									

reany Performance										
	2023-YTD	2022	2021	2020	2019	2018	2017	2016		
GSPDPUR	2.13%	2.51%	3.12%	5.20%	6.72%	5.32%	5.93%	7.06%		
Bm ²⁾	1.50%	2.26%	2.50%	3.82%	4.88%	3.72%	3.15%	3.16%		

Disclaimer: This report is prepared by PT Asuransi Jiwa Manulife Indonesia only for information purposes and not to be used as a sales offering or proposal. Although this Disclaimer. This report is prepared by Fr Ascirans Jawa Manullife Indonesia does not guarantee its accuracy, sufficiency or completeness, and is not responsible for any consequences arising from any actions which are based on the information stated herein. Investments in capital market instruments are subject to various risks which include, but not limited to, market risk, credit risk, interest rate risk, exchange rate risk (particularly in Fund which has allocation in offshore investment instruments in different currencies than the Fund's currency), liquidity risk and other risks which could result in performance volatility. Therefore, the performance of this Fund is not guaranteed, the unit price of each Fund may go up or down and past performance does not necessarily indicative of future performance.









