

GSP DANA PASAR UANG SEJAHTERA (GSPDPUS)*

FEB 2023

Investment Objective


To provide financial investments that will ensure capital preservation and are in accordance with the Sharia Islam principles from recognized Islamic financial

Fund Information

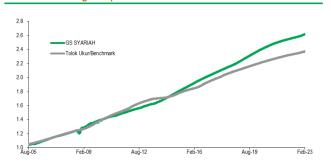
Inception Date 18 Aug 05 IDR 1.000.00 Inception Price Fund Size IDR 215.54 bn 83,885,696.33 Number of unit Net Asset Value/Unit 3) IDR 2.569.43 Fund Currency Type of fund Money Market Valuation Daily Custodian Bank Citibank, NA

Fund Manager PT Asuransi Jiwa Manulife Indonesia

Risk Classification



Investment Package Graph



Note 1) Annualized and using compound method (for products more than one year since inception).

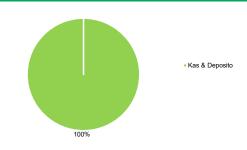
- 2) Benchmark: Net after tax of average 3-month mudharabah deposit's revenue sharing.
- 3) The Net Asset Value / Unit has calculated the costs, including fees related to transaction and transaction settlement as well as administration and recording.
- *) Fund name effective starting 9 May 2022, previously GSP DANA SYARIAH (GSPDS).

Money Market

Investment Allocation Portfolio per (28/02/23) 0 - 20% 100.00% Money Market 80 - 100%

Top Holdings* & Asset Allocation

Deposito - Bank BTN Syariah Deposito - Bank BTPN Syariah Deposito - Bank CIMB Niaga Svariah Deposito - Bank Maybank Syariah Deposito - Bank Panin Dubai Syariah Deposito - Bank Permata Svariah Deposito - Bank Syariah Indonesia



2020

4.82%

3.17%

2019

5.91%

3.61%

2018

5.09%

4.01%

2017

5.11%

2016

6.08%

5.39%

*Non Affiliates

Fund Statistic

GSPDPUS

Bm 2)

2023-YTD 2022

2.49%

2.17%

0.68%

Performance in IDR per (28/02/23)								
	1 mo	3 mo	6 mo	YTD	1 yr	3 yr ¹⁾	5 yr ¹⁾	Since Inception 1)
GSPDPUS	0.33%	0.97%	1.60%	0.68%	2.80%	3.37%	4.24%	5.53%
Bm ²⁾	0.20%	0.62%	1.21%	0.42%	2.27%	2.63%	3.06%	4.92%
1 vear = 365	davs							

Disclaimer: This report is prepared by PT Asuransi Jiwa Manulife Indonesia only for information purposes and not to be used as a sales offering or proposal. Although this
report has been prepared meticulously, PT Asuransi Jiwa Manulife Indonesia does not guarantee its accuracy, sufficiency or completeness, and is not responsible for any
consequences arising from any actions which are based on the information stated herein. Investments in capital market instruments are subject to various risks which include,
but not limited to, market risk, credit risk, interest rate risk, exchange rate risk (particularly in Fund which has allocation in offshore investment instruments in different currencies
than the Fund's currency), liquidity risk and other risks which could result in performance volatility. Therefore, the performance of this Fund is not guaranteed, the unit price of
each Fund may go up or down and past performance does not necessarily indicative of future performance.

twork of almost 11,000 employees and professional agents spread across more than 25 sales offices. Manulife Indonesia serves more than 2 million customers in Indonesia











2021

3.07%

2.69%