

FACT SHEET

GSP DANA SYARIAH (GSPDS)

FEB 2022

Investment Objective

To provide financial investments that will ensure capital preservation and are in accordance with the Sharia Islam principles from recognized Islamic financial instruments.

Fund Information

 Type of Investment
 :
 Money Market

 Valuation
 :
 Daily

 Custodian Bank
 :
 Citibank, NA

 Nett Asset Value/Unit 3)
 :
 IDR 2,499.35

Note

- 1) Annualized and using compound method (for products more than one year since inception).
- 2) Benchmark: Net after tax of average 3-month mudharabah deposit's revenue sharing.
- 3) The Net Asset Value / Unit has calculated the costs, including fees related to transaction and transaction settlement as well as administration and recording.

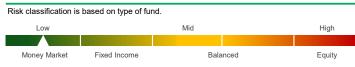
Company Profile

Manulife Indonesia

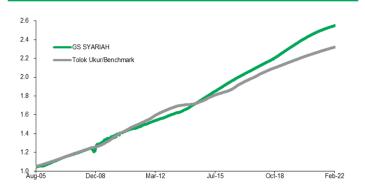
Established in 1995, PT Asuransi Jiwa Manulife Indonesia (Manulife Indonesia) is part of Manulife Financial Corporation Group, a Canadian financial services group that operates in Asia, Canada and the United States. Manulife Indonesia offers a wide range of financial services, including life insurance, accident and health insurance, investment and pension plans to individual customers and group clients in Indonesia. Through a network of almost 11,000 employees and professional agents spread across more than 25 sales offices, Manulife Indonesia serves more than 2 million customers in Indonesia.

PT Asuransi Jiwa Manulife Indonesia is registered and supervised by the Otoritas Jasa Keuangan (OJK). To learn more about Manulife Indonesia, follow us on Facebook, Twitter, Instagram, YouTube, or visit www.manulife.co.id.

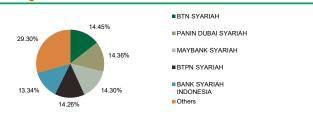
Risk Classification



Investment Package Graph



Top 5 Holdings



Doutfolio non (25/02/22)

4.58%

Investment Allocation

| investment An | ocation | | Portiono per (25/02/22) | | | |
|---------------|---------|-----------|-------------------------|---|---------|--|
| Bond | : | 0 - 20% | Cash & Deposit | : | 100.00% | |
| Money Market | | 80 - 100% | | | | |

Fund Statistic

| Performance in IDR per (25/02/22) | | | | | | | | | | |
|-----------------------------------|----------|-------|-------|-------|-------|--------------------|--------------------|-----------------------|--|--|
| | 1 mo | 3 mo | 6 mo | YTD | 1 yr | 3 yr ¹⁾ | 5 yr ¹⁾ | Since Inception 1) | | |
| GSPDS | 0.16% | 0.57% | 1.22% | 0.37% | 2.82% | 4.37% | 4.71% | 5.70% | | |
| Bm ²⁾ | 0.14% | 0.54% | 1.19% | 0.32% | 2.58% | 3.07% | 3.61% | 5.08% | | |
| 1 year = 365 days | | | | | | | | | | |
| Yearly Performance | | | | | | | | | | |
| | 2022-YTE | 2021 | 2020 | 2019 | 2018 | 2017 | 2016 | 2015 | | |
| GSPDS | 0.37% | 3.07% | 4.82% | 5.91% | 5.09% | 5.16% | 6.08% | 6.93% | | |

3.61%

4.01%

5.11%

5.39%

Disclaimer: This report is prepared on monthly basis by PT Asuransi Jiwa Manulife Indonesia, only for information purposes and not to be used as a sales offering or proposal. Although this report has beer prepared meticulously, PT Asuransi Jiwa Manulife Indonesia does not guarantee its accuracy, sufficiency or completeness, and is not responsible for any consequences arising from any actions which are based or the information stated herein. Investments in capital market instruments are subject to various risks which include, but not limited to, market risk, credit risk, interest rate risk, exchange rate risk (particularly in Func which has allocation in offshore investment instruments in different currencies than the Fund's currency), liquidity risk and other risks which could result in performance volatility. Therefore, the performance of this Fund is not guaranteed, the unit price of each Fund may go up or down and past performance does not necessarily indicative of future performance.

Bm ²⁾









0.32%

2.69%



3.17%