

# **FACT SHEET**

## **GSP DANA SYARIAH (GSPDS)**

**SEP 2021** 

### **Investment Objective**

To provide financial investments that will ensure capital preservation and are in accordance with the Sharia Islam principles from recognized Islamic financial instruments.

#### **Fund Information**

18 Aug 05 Inception Date Rp 199.93 bn Fund Size **Fund Currency** IDR

Type of Investment Money Market Valuation Daily Custodian Bank Citibank, NA Nett Asset Value/Unit 3) IDR 2.474.60


- 1) Annualized and using compound method (for products more than one year since inception).
- 2) Benchmark: Net after tax of average 3-month mudharabah deposit's revenue sharing.
- 3) The Net Asset Value / Unit has calculated the costs, including fees related to transaction and transaction settlement as well as administration and recording.

#### **Company Profile**

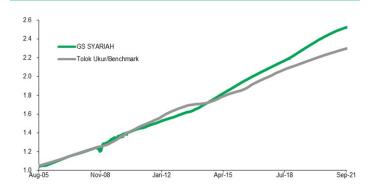
Established in 1985, PT Asuransi Jiwa Manulife Indonesia (Manulife Indonesia) is part of Manulife Financial Corporation Group, a Canadian financial services group that operates in Asia, Canada and the United States. Manulife Indonesia offers a wide range of financial services, including life insurance, accident and health insurance, investment and pension plans to individual customers and group clients in Indonesia. Through a network of almost 11,000 employees and professional agents spread across more than 25 sales offices, Manulife Indonesia serves more than 2 million customers in

PT Asuransi Jiwa Manulife Indonesia is registered and supervised by the Otoritas Jasa Keuangan (OJK). To learn more about Manulife Indonesia, follow us on Facebook, Twitter, Instagram, YouTube, or visit www.manulife.co.id.

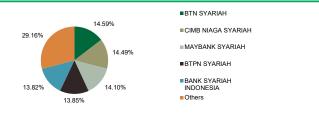
### **Risk Classification**



## **Investment Package Graph**



### **Top 5 Holdings**



#### **Investment Allocation**

#### Portfolio per (30/09/21) 0 - 20% Cash & Deposit 100.00% 80 - 100% Money Market

#### **Fund Statistic**

Performance in IDR per (30/09/21)								
	1 mo	3 mo	6 mo	YTD	1 yr	3 yr <sup>1)</sup>	5 yr <sup>1)</sup>	Since Inception 1)
GSPDS	0.22%	0.71%	1.50%	2.43%	3.50%	4.85%	4.95%	5.78%
Bm <sup>2)</sup>	0.21%	0.63%	1.33%	2.03%	2.79%	3.22%	3.87%	5.15%
1 year = 365 days								
Yearly Performance								
	2021-YTE	2020	2019	2018	2017	2016	2015	2014
GSPDS	2.43%	4.82%	5.91%	5.09%	5.16%	6.08%	6.93%	7.40%
Bm <sup>2)</sup>	2.03%	3.17%	3.61%	4.01%	5.11%	5.39%	4.58%	3.24%

is not guaranteed, the unit price of each Fund may go up or down and past performance does not necessarily indicative of future performance









