Manulife Manulife

FACT SHEET

GSP US EMBASSY DANA DEPOSITO (GSPUSEDD)

JUN 2019

Investment Objective

Fund Information

Inception Date

Fund Currency

Custodian Bank

Type of Investment

Nett Asset Value/Unit 3)

Fund Size

Valuation

To achieve a high current income while ensuring capital preservation, maintaining a high degree of liquidity and minimizing investment risk.

14 Feb 06

IDR Money Market


Daily

Rp 90.34 bn

Deutsche Bank AG

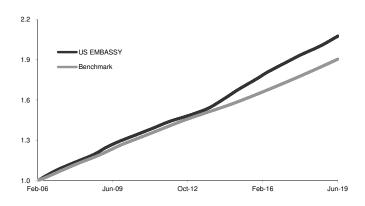
IDR 2.076.97

Risk Classification



Risk classification is based on type of fund.

Investment Package Graph



Note

1) Annualized and using compound method (for products more than one year since inception).

2) Benchmark: To outperform the net after tax of the 12-months rolling average of 3-month time deposit's interest rate by 1% per annum.

3) The Net Asset Value / Unit has calculated the costs, including fees related to transaction and transaction settlement as well as administration and recording.

Company Profile

PT Asuransi Jiwa Manulife Indonesia

Established in 1985, PT Asuransi Jiwa Manulife Indonesia (Manulife Indonesia) is part of Manulife Financial Corporation Group, a Canadian financial services group that operates in Asia, Canada and the United States. Manulife Indonesia offers a wide range of financial services, including life insurance, accident and health insurance, investment and pension plans to individual customers and group clients in Indonesia. Through a network of more than 10,000 employees and professional agents spread across 25 cities, Manulife Indonesia serves more than 2.2 million customers in Indonesia.

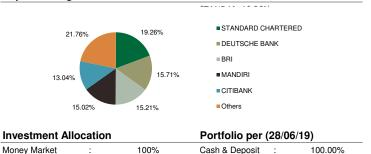
PT Asuransi Jiwa Manulife Indonesia is registered and supervised by the Otoritas Jasa Keuangan (OJK).

Manulife

Manulife is a leading Canada-based financial services group with principal operations in Asia, Canada and the United States. Clients look to Manulife for strong, reliable, trustworthy and forward-thinking solutions for their most significant financial decisions. Our international network of employees, agents and distribution partners offers financial protection and wealth management products and services to millions of clients. We also provide asset management services to institutional customers. Our group of companies operates as Manulife in Canada and Asia and primarily as John Hancock in the United States.

Manulife Financial Corporation trades as 'MFC' on the TSX, NYSE and PSE, and under '945' on the SEHK. Manulife can be found on the Internet at manulife.com.

Top 5 Holdings



Fund Statistic

Performance in IDR per (28/06/19)											
1 mo	3 mo	6 mo	YTD	1 yr	3 yr ¹⁾	5 yr ¹⁾	SI 1)				
0.36%	1.19%	2.40%	2.40%	4.59%	5.14%	5.62%	4.50%				
0.31%	1.03%	2.06%	2.06%	4.17%	4.18%	4.15%	4.94%				
).36%	1 mo 3 mo 0.36% 1.19%	1 mo 3 mo 6 mo 0.36% 1.19% 2.40%	1 mo 3 mo 6 mo YTD 0.36% 1.19% 2.40% 2.40%	1 mo 3 mo 6 mo YTD 1 yr 0.36% 1.19% 2.40% 2.40% 4.59%	1 mo 3 mo 6 mo YTD 1 yr 3 yr 1) 0.36% 1.19% 2.40% 2.40% 4.59% 5.14%	1 mo 3 mo 6 mo YTD 1 yr 3 yr 1) 5 yr 1) 0.36% 1.19% 2.40% 2.40% 4.59% 5.14% 5.62%				

Yearly Performance											
	2019-YTD	2018	2017	2016	2015	2014	2013	2012			
GSPUSEDE	2.40%	4.09%	4.51%	5.32%	5.87%	6.90%	4.78%	3.66%			
Bm ²⁾	2.06%	4.17%	4.17%	4.19%	4.16%	3.83%	3.85%	4.41%			

Disclaimer : This report is prepared on monthly basis by PT Asuransi Jiwa Manulife Indonesia, only for information purposes and not to be used as a sales offering or proposal. Although this report has been prepared meticulously, PT Asuransi Jiwa Manulife Indonesia does not guarantee its accuracy, sufficiency or completeness, and is not responsible for any consequences arising from any actions which are based on the information is tated herein. Investments in capital market instruments are subject to various risks which include, but not limited to, market risk, credit risk, interest rate risk, exchange rate risk (particularly in Fund which has allocation in offshore investment instruments in different currencies than the Fund's currency), liquidity risk and other risks which could result in performance volatility. Therefore, the performance of this Fund is not guaranteed, the unit price of each Fund may go up or down and past performance does not necessarily indicative of future performance.