

# GRO DANA PENDAPATAN TETAP (GDPT)

**FEB 2025** 

#### **Investment Objective**

To provide a steady stream of income with focus on capital preservation over the medium to long-term, by investing the assets in a diversified portfolio of money market and the highest quality fixed income securities focusing primarily on sovereign issues whether directly in money market and fixed income instrumens or indirectly through

#### **Fund Information**

10 Nov 98 Inception Date Fund Size Rp 2.73 tn Fund Currency IDR Type of Investment Fixed Income Valuation Daily Custodian Bank Citibank, NA Net Asset Value/Unit 3) Rp 12,537.70

- 1) Annualized and using compound method (for products more than one year since inception).
- 3) The Net Asset Value / Unit has calculated the costs, including fees related to transaction and transaction settlement as well as administration and recording.
- 4) This fund invest in Manulife Obligasi Negara II.

### **Company Profile**

#### **DPLK Manulife Indonesia**


Dana Pensiun Lembaga Keuangan (DPLK) Manulife Indonesia is a legal entity incorporated by PT Asuransi Jiwa Manulife Indonesia and has operated since 1994, managed by PT Asuransi Jiwa Manulife Indonesia. DPLK Manulife Indonesia is the one of Indonesia's largest DPLK provider for the joint venture company with the best innovations and service

#### Manulife Indonesia

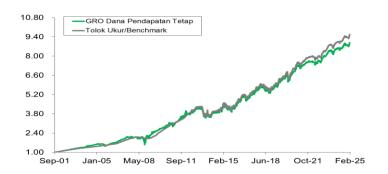
Established in 1985, PT Asuransi Jiwa Manulife Indonesia (Manulife Indonesia) is part of Manulife Financial Corporation Group, a Canadian financial services group that operates in Asia, Canada and the United States. Manulife Indonesia offers a wide range of financial services, including life insurance, accident and health insurance, investment and pension plans to individual customers and group clients in Indonesia. Through a network of almost 11,000 employees and professional agents spread across more than 30 sales offices, Manulife Indonesia serves around 2 million customers in Indonesia.

PT Asuransi Jiwa Manulife Indonesia are licensed and supervised by the Otoritas Jasa Keuangan (OJK). To learn more about Manulife Indonesia, follow us on Facebook, Twitter, Instagram, YouTube, or visit www.manulife.co.id.

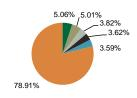
#### **Risk Classification**



#### **Investment Package Graph**



## Top 5 Holdings 4)



- Obligasi Negara Republik Indonesia Seri FR0068
- Obligasi Negara Republik Indonesia Seri FR0100
- Obligasi Negara Republik Indonesia Seri FR0082
- Obligasi Negara Republik Indonesia Seri FR0096

12.50%

Obligasi Negara Republik Indonesia Seri FR0072

Money Market

OTHERS

#### **Investment Allocation**

#### Portfolio per (28/02/25) 80 - 100 % Government Bond 81.01% Money Market 0 - 20 % Corporate Bond 6.49%

### **Fund Statistic**

Performance in IDR per (28/02/25)												
	1 mo	3 mo	6 mo	YTD	1 yr	3 yr <sup>1)</sup>	5 yr <sup>1)</sup>	Since Inception 1)				
GDPT	1.17%	1.50%	1.30%	1.68%	4.16%	5.36%	6.43%	10.08%				
BM 2)	1.39%	1.91%	2.22%	2.12%	5.62%	6.02%	7.22%					
1 year = 365 days												
Yearly Performance												
	0005 V/TD	0004	0000	0000	0004	0000	0040	0040				

Tearly Performance											
2025-YTD	2024	2023	2022	2021	2020	2019	2018				
1.68%	3.16%	8.33%	3.35%	3.76%	14.53%	14.16%	-1.55%				
2.12%	4.56%	8.65%	3.53%	5.43%	14.70%	14.23%	-2.18%				
	1.68%		2025-YTD 2024 2023   1.68% 3.16% 8.33%	2025-YTD     2024     2023     2022       1.68%     3.16%     8.33%     3.35%	2025-YTD     2024     2023     2022     2021       1.68%     3.16%     8.33%     3.35%     3.76%	2025-YTD     2024     2023     2022     2021     2020       1.68%     3.16%     8.33%     3.35%     3.76%     14.53%	2025-YTD     2024     2023     2022     2021     2020     2019       1.68%     3.16%     8.33%     3.35%     3.76%     14.53%     14.16%				

neticulously, DPLK Manulife Indonesia does not guarantee its accuracy, sufficiency or completeness, and is not responsible for any consequences arising from any actions which are based on the information state erein. Investments in capital market instruments are subject to various risks which include, but not limited to, market risk, credit risk, interest rate risk, exchange rate risk (particularly in Fund which has allocation in









