

INDORAMA FIXED INCOME FUND (IFIF)

OCT 2022

Investment Objective

To provide an optimum return over the medium to long-term, by investing the assets in a diversified portfolio of debt securities focusing primarily on corporate bonds.

Fund Information

 Inception Date
 :
 1 Oct 14

 Fund Size
 :
 Rp 36.56 bn

 Fund Currency
 :
 IDR

 Type of Investment
 :
 Fixed Income

 Valuation
 :
 Daily

 Custodian Bank
 :
 Citibank, NA

 Net Asset Value/Unit 2)
 :
 Rp 2,040.37

- 1) Annualized and using compound method (for products more than one year since inception).
- 2) The Net Asset Value / Unit has calculated the costs, including fees related to transaction and transaction settlement as well as administration and recording.

Company Profile

DPLK Manulife Indonesia

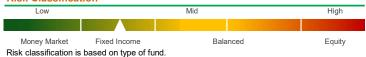
Dana Pensiun Lembaga Keuangan (DPLK) Manulife Indonesia is a legal entity incorporated by PT Asuransi Jiwa Manulife Indonesia and has operated since 1994, managed by PT Asuransi Jiwa Manulife Indonesia. DPLK Manulife Indonesia is the one of Indonesia's largest DPLK provider for the joint venture company with the best innovations and service.

Manulife Indonesia

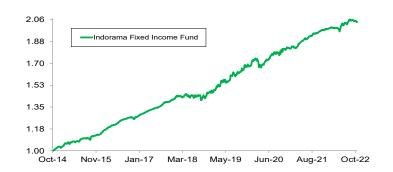
Established in 1985, PT Asuransi Jiwa Manulife Indonesia (Manulife Indonesia) is part of Manulife Financial Corporation Group, a Canadian financial services group that operates in Asia, Canada and the United States. Manulife Indonesia offers a wide range of financial services, including life insurance, accident and health insurance, investment and pension plans to individual customers and group clients in Indonesia. Through a network of almost 11,000 employees and professional agents spread across more than 25 sales offices, Manulife Indonesia serves more than 2 million customers in Indonesia.

PT Asuransi Jiwa Manulife Indonesia is registered and supervised by the Otoritas Jasa Keuangan (OJK). To learn more about Manulife Indonesia, follow us on Facebook, Twitter, Instagram, YouTube, or visit www.manulife.co.id.

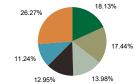
Risk Classification



Investment Package Graph



Top 5 Holdings



- Obligasi Berkelanjutan III Bank BTN Tahap I Tahun 2017 Seri C
- Obligasi Berkelanjutan I Bussan Auto Finance Tahap V Tahun 2022
- Obligasi Berkelanjutan III Bank CIMB Niaga Tahap I Tahun 2019 Seri C
- Obligasi Berkelanjutan Indonesia Eximbank IV Tahap IV Tahun 2019
- Obligasi Berkelanjutan IV Bank BTPN Tahap I Tahun 2019 Seri B
- ·----

Investment Allocation

Portfolio per (31/10/22)

Bond	:	80 - 100 %	9/30/2022	:	96.53%
Money Market	:	0 - 20 %	Money Market	:	3.47%

Fund Statistic

Performance in IDR per (31/10/22)											
	1 mo	3 mo	6 mo	YTD	1 yr	3 yr ¹⁾	5 yr ¹⁾	Since Inception 1)			
IFIF	-0.15%	0.36%	2.78%	2.89%	4.06%	6.79%	7.94%	9.22%			
BM	n/a	n/a	n/a	n/a	n/a	n/a	n/a	n/a			
1 year = 365 days											
Yearly Performance											
	2022-YTE	2021	2020	2019	2018	2017	2016	2015			
IFIF	2.89%	8.46%	8.71%	14.40%	3.16%	11.82%	12.71%	9.64%			
BM	n/a	n/a	n/a	n/a	n/a	n/a	n/a	n/a			

Disclaimer: This report is prepared on monthly basis by DPLK Manulife Indonesia, only for information purposes and not to be used as a sales offering or proposal. Although this report has been prepared meticulously, DPLK Manulife Indonesia does not guarantee its accuracy, sufficiency or completeness, and is not responsible for any consequences arising from any actions which are based on the informatior stated herein. Investments in capital market instruments are subject to various risks which include, but not limited to, market risk, credit risk, interest rate risk, exchange rate risk (particularly in Fund which has allocation in offshore investment instruments in different currencies than the Fund's currency), liquidity risk and other risks which could result in performance volatility. Therefore, the performance of this Fund is no guaranteed, the unit price of each Fund may go up or down and past performance does not necessarily indicative of future performance.









