GRO DANA PASAR UANG (GDPU)

Investment Objective

To achieve a high current income while ensuring capital preservation, maintaining a high degree of liquidity and minimizing investment risk.

III Manulife

Fund Information

Inception Date	:	1 Dec 97
Fund Size	:	Rp 13.35 tn
Fund Currency	:	IDR
Type of Investment	:	Money Market
Valuation	:	Daily
Custodian Bank	:	Citibank, NA
Nett Asset Value/Unit 3)	:	IDR 18,989.57

Note

1) Annualized and using compound method (for products more than one year since inception).

2) Benchmark: Average 3-months IDR time deposit's interest rates.

3) The Net Asset Value / Unit has calculated the costs, including fees related to transaction and transaction settlement as well as administration and recording.

Company Profile

DPLK Manulife Indonesia

Dana Pensiun Lembaga Keuangan (DPLK) Manulife Indonesia is a legal entity incorporated by PT Asuransi Jiwa Manulife Indonesia and has operated since 1994, managed by PT Asuransi Jiwa Manulife Indonesia. DPLK Manulife Indonesia is the one of Indonesia's largest DPLK provider for the joint venture company with the best innovations and service.

Manulife Indonesia

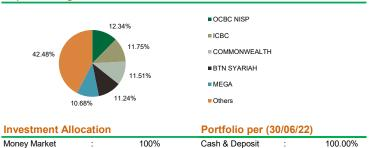
Established in 1985, PT Asuransi Jiwa Manulife Indonesia (Manulife Indonesia) is part of Manulife Financial Corporation Group, a Canadian financial services group that operates in Asia, Canada and the United States. Manulife Indonesia offers a wide range of financial services, including life insurance, accident and health insurance, investment and pension plans to individual customers and group clients in Indonesia. Through a network of almost 11,000 employees and professional agents spread across more than 25 sales offices, Manulife Indonesia serves more than 2 million customers in Indonesia.

PT Asuransi Jiwa Manulife Indonesia is registered and supervised by the Otoritas Jasa Keuangan (OJK). To learn more about Manulife Indonesia, follow us on Facebook, Twitter, Instagram, YouTube, or visit www.manulife.co.id.

(f) Manulife Indonesia

@Manulife_ID

Top 5 Holdings



Fund Statistic

Performance in IDR per (30/06/22)										
	1 mo	3 mo	6 mo	YTD	1 yr	3 yr ¹⁾	5 yr ¹⁾	Since Inception ¹⁾		
GDPU	0.25%	0.75%	1.55%	1.55%	3.37%	5.20%	5.95%	12.72%		
Bm ²⁾	0.21%	0.63%	1.32%	1.32%	2.78%	4.04%	4.38%			
1 year = 365 days										
Yearly Performance										
	2022-YTE	2021	2020	2019	2018	2017	2016	2015		
GDPU	1.55%	4.01%	6.28%	7.85%	6.67%	7.04%	8.32%	9.73%		
Bm ²⁾	1.32%	3.13%	4.77%	6.09%	4.81%	3.93%	3.95%	3.93%		

Manulife Indonesia

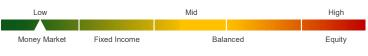
Disclaimer ort is prepared on monthly basis by DPLK Manulife Indonesia, only for information purposes and not to be used as a sales offering or proposal. Although this report has been prepare neticulously, DPLK Manulife Indonesia does not guarantee its accuracy, sufficiency or comp eteness, and is not responsible for any consequences arising from any actions which are based on the informatio Investments in capital market instruments are subject to various risks which include, but not limited to, market risk, credit risk, interest rate risk, exchange rate risk (particularly in Fund which has llocation in offshore investment instruments in different currencies than the Fund's currency), liquidity risk and other risks which could result in performance volatility. Therefore, the performance of this Fund is ot guaranteed, the unit price of each Fund may go up or down and past performance does not necessarily indicative of future performance.

INTERNAL

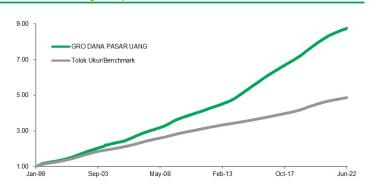
Manulife_ID

www.manulife.co.id

Risk Classification Risk classification is based on type of fund.



Investment Package Graph





JUN 2022