# **III** Manulife

# FACT SHEET

# INDORAMA FIXED INCOME FUND (IFIF)

#### **Investment Objective**

To provide an optimum return over the medium to long-term, by investing the assets in

a diversified portfolio of debt securities focusing primarily on corporate bonds.

# **Fund Information**

Inception Date	:	1 Oct 14
Fund Size	:	Rp 39.28 bn
Fund Currency	:	IDR
Type of Investment	:	Fixed Income
Valuation	:	Daily
Custodian Bank	:	Citibank, NA
Net Asset Value/Unit <sup>2)</sup>	:	Rp 1,985.13

### Note

1) Annualized and using compound method (for products more than one year since inception).

2) The Net Asset Value / Unit has calculated the costs, including fees related to transaction and transaction settlement as well as administration and recording.

# **Company Profile**

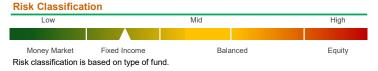
# DPLK Manulife Indonesia

Dana Pensiun Lembaga Keuangan (DPLK) Manulife Indonesia is a legal entity incorporated by PT Asuransi Jiwa Manulife Indonesia and has operated since 1994, managed by PT Asuransi Jiwa Manulife Indonesia. DPLK Manulife Indonesia is the one of Indonesia's largest DPLK provider for the joint venture company with the best innovations and service.

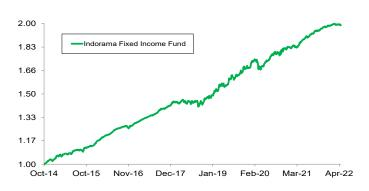
#### Manulife Indonesia

Established in 1985, PT Asuransi Jiwa Manulife Indonesia (Manulife Indonesia) is part of Manulife Financial Corporation Group, a Canadian financial services group that operates in Asia, Canada and the United States. Manulife Indonesia offers a wide range of financial services, including life insurance, accident and health insurance, investment and pension plans to individual customers and group clients in Indonesia. Through a network of almost 11,000 employees and professional agents spread across more than 25 sales offices, Manulife Indonesia serves more than 2 million customers in Indonesia.

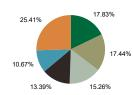
PT Asuransi Jiwa Manulife Indonesia is registered and supervised by the Otoritas Jasa Keuangan (OJK). To learn more about Manulife Indonesia, follow us on Facebook, Twitter, Instagram, YouTube, or visit www.manulife.co.id.



### **Investment Package Graph**



#### **Top 5 Holdings**



Obligasi Berkelanjutan I Bussan Auto Finance Tahap V Tahun 2022
Obligasi Berkelanjutan III Bank BTN Tahap I Tahun 2017 Seri C
Obligasi Berkelanjutan Indonesia Eximbank IV Tahap IV Tahun 2019 Seri F
Obligasi Berkelanjutan III Bank CIMB Niaga Tahap I Tahun 2019 Seri C
Obligasi Berkelanjutan IV Bank BTPN Tahap I Tahun 2019 Seri B
OTHERS

Investment Allocation			Portfolio per (	Portfolio per (28/04/22)		
Bond	:	80 - 100 %	Bond	:	99.27%	
Money Market	:	0 - 20 %	Money Market	:	0.73%	

### Fund Statistic

Performance in IDR per (28/04/22)									
	1 mo	3 mo	6 mo	YTD	1 yr	3 yr <sup>1)</sup>	5 yr <sup>1)</sup>	Since Inception <sup>1)</sup>	
IFIF	-0.13%	-0.02%	1.24%	0.10%	5.89%	8.09%	8.39%	9.47%	
BM	n/a	n/a	n/a	n/a	n/a	n/a	n/a	n/a	
1 year = 36	5 days								
Yearly Performance									
	2022-YTE	2021	2020	2019	2018	2017	2016	2015	
IFIF	0.10%	8.46%	8.71%	14.40%	3.16%	11.82%	12.71%	9.64%	
BM	n/a	n/a	n/a	n/a	n/a	n/a	n/a	n/a	

sclaimer : This report is prepared on monthly basis by DPLK Manulife Indonesia, only for information purposes and not to be used as a sales offering or proposal. Although this report has been prepared ticulously, DPLK Manulife Indonesia does not guarantee its accuracy, sufficiency or completeness, and is not responsible for any consequences arising from any actions which are based on the information ted herein. Investments in capital market instruments are subject to various risks which include, but not limited to, market risk, credit risk, interest rate risk, exchange rate risk (particularly in Fund which has been prepared ted herein. Investment in struments in different currencies than the Fund's currency), liquidity risk and other risks which could result in performance volatility. Therefore, the performance does not necessarily indicative of future performance.







Manulife Indonesia

INTERNAL

APR 2022