

FACT SHEET

GRO DANA PASAR UANG (GDPU)

AUG 2022

Investment Objective

To achieve a high current income while ensuring capital preservation, maintaining a high degree of liquidity and minimizing investment risk.

Fund Information

1 Dec 97 Inception Date Fund Size Rp 13.02 tn **Fund Currency** IDR Type of Investment Valuation Daily Custodian Bank

Money Market Citibank, NA IDR 19,086.91 Nett Asset Value/Unit 3)

- 1) Annualized and using compound method (for products more than one year since inception).
- 2) Benchmark: Average 3-months IDR time deposit's interest rates.
- 3) The Net Asset Value / Unit has calculated the costs, including fees related to transaction and transaction settlement as well as administration and recording.

Company Profile

DPLK Manulife Indonesia


Dana Pensiun Lembaga Keuangan (DPLK) Manulife Indonesia is a legal entity incorporated by PT Asuransi Jiwa Manulife Indonesia and has operated since 1994, managed by PT Asuransi Jiwa Manulife Indonesia. DPLK Manulife Indonesia is the one of Indonesia's largest DPLK provider for the joint venture company with the best innovations and service.

Manulife Indonesia

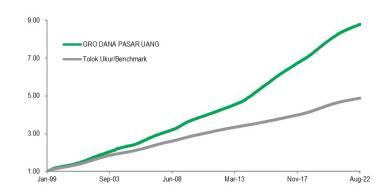
Established in 1985, PT Asuransi Jiwa Manulife Indonesia (Manulife Indonesia) is part of Manulife Financial Corporation Group, a Canadian financial services group that operates in Asia, Canada and the United States. Manulife Indonesia offers a wide range of financial services, including life insurance, accident and health insurance, investment and pension plans to individual customers and group clients in Indonesia. Through a network of almost 11,000 employees and professional agents spread across more than 25 sales offices, Manulife Indonesia serves more than 2 million customers in Indonesia.

PT Asuransi Jiwa Manulife Indonesia is registered and supervised by the Otoritas Jasa Keuangan (OJK). To learn more about Manulife Indonesia, follow us on Facebook, Twitter, Instagram, YouTube, or visit www.manulife.co.id.

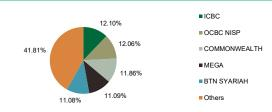
Risk Classification



Investment Package Graph



Top 5 Holdings



Investment Allocation Portfolio per (31/08/22)

Money Market	:	100%	Cash & Deposit	:	100.00%
--------------	---	------	----------------	---	---------

Fund Statistic

Performance in IDR per (31/08/22)										
	1 mo	3 mo	6 mo	YTD	1 yr	3 yr ¹⁾	5 yr ¹⁾	Since Inception 1)		
GDPU	0.27%	0.76%	1.56%	2.07%	3.24%	4.94%	5.81%	12.65%		
Bm ²⁾	0.23%	0.64%	1.32%	1.76%	2.71%	3.84%	4.33%			
1 year = 365 days										
Yearly Performance										
	2022-YTE	2021	2020	2019	2018	2017	2016	2015		
GDPU	2.07%	4.01%	6.28%	7.85%	6.67%	7.04%	8.32%	9.73%		
Bm ²⁾	1.76%	3.13%	4.77%	6.09%	4.81%	3.93%	3.95%	3.93%		

teness, and is not responsible for any consequences arising from any actions which <u>are based on the informatio</u> ot guaranteed, the unit price of each Fund may go up or down and past performance does not necessarily indicative of future performance.









