# **III** Manulife

# FACT SHEET

JUN 2021

# GRO DANA PASAR UANG (GDPU)

## **Investment Objective**

To achieve a high current income while ensuring capital preservation, maintaining a high degree of liquidity and minimizing investment risk.

### **Fund Information**

Inception Date	:	1 Dec 97
Fund Size	:	Rp 12.53 tn
Fund Currency	:	IDR
Type of Investment	:	Money Market
Valuation	:	Daily
Custodian Bank	:	Citibank, NA
Nett Asset Value/Unit 3)	:	IDR 18,369.81

# Note

1) Annualized and using compound method (for products more than one year since inception).

2) Benchmark: Average 3-months IDR time deposit's interest rates.

3) The Net Asset Value / Unit has calculated the costs, including fees related to transaction and transaction settlement as well as administration and recording.

## **Company Profile**

### DPLK Manulife Indonesia

Dana Pensiun Lembaga Keuangan (DPLK) Manulife Indonesia is a legal entity incorporated by PT Asuransi Jiwa Manulife Indonesia and has operated since 1994, managed by PT Asuransi Jiwa Manulife Indonesia. DPLK Manulife Indonesia is the one of Indonesia's largest DPLK provider for the joint venture company with the best innovations and service.

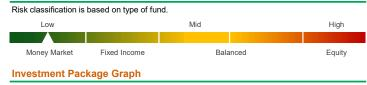
#### Manulife Indonesia

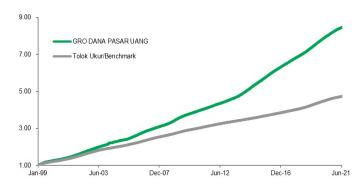
Established in 1985, PT Asuransi Jiwa Manulife Indonesia (Manulife Indonesia) is part of Manulife Financial Corporation Group, a Canadian financial services group that operates in Asia, Canada and the United States. Manulife Indonesia offers a wide range of financial services, including life insurance, accident and health insurance, investment and pension plans to individual customers and group clients in Indonesia. Through a network of more than 9,000 employees and professional agents spread across 26 sales offices, Manulife Indonesia serves more than 2 million customers in Indonesia.

PT Asuransi Jiwa Manulife Indonesia is registered and supervised by the Otoritas Jasa Keuangan (OJK). To learn more about Manulife Indonesia, follow us on Facebook, Twitter, Instagram, YouTube, or visit www.manulife.co.id.

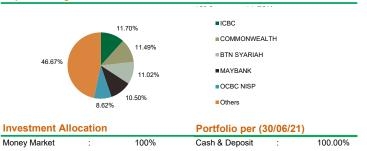
(f) Manulife Indonesia

Risk Classification





#### **Top 5 Holdings**



#### **Fund Statistic**

Performance in IDR per (30/06/21)										
	1 mo	3 mo	6 mo	YTD	1 yr	3 yr <sup>1)</sup>	5 yr <sup>1)</sup>	Since Inception <sup>1)</sup>		
GDPU	0.32%	0.98%	2.18%	2.18%	5.15%	6.58%	6.77%	13.13%		
Bm <sup>2)</sup>	0.26%	0.79%	1.65%	1.65%	3.79%	5.01%	4.61%			
1 year = 36	5 days									
Yearly Performance										
	2021-YTE	2020	2019	2018	2017	2016	2015	2014		
GDPU	2.18%	6.28%	7.85%	6.67%	7.04%	8.32%	9.73%	10.55%		
Bm <sup>2)</sup>	1.65%	4.77%	6.09%	4.81%	3.93%	3.95%	3.93%	3.64%		

Isclaimer: I his report is prepared on monthly basis by UPLK Manulife indonesia, only for information purposes and not to be used as a sales offering or proposal. Although this report has been prepared neticulously, DPLK Manulife Indonesia, only consequences arising from any actions which are based on the information tated herein. Investments in capital market instruments are subject to various risks which include, but not limited to, market risk, credit risk, exchange rate risk (particularly in Fund which has location in offshore investment instruments in different currencies than the Fund's currency), liquidity risk and other risks which could result in performance volatility. Therefore, the performance of this Fund is not uaranteed, the unit price of each Fund may go up or down and past performance does not necessarily indicative of future performance.

@Manulife\_ID

Manulife\_ID

Manulife Indonesia