

FACT SHEET

UOB FUND

NOV 2020

Investment Objective

To provide a steady stream of income with focus on capital preservation over the medium to long-term, by investing the assets in a diversified portfolio of money market and the highest quality fixed income securities focusing primarily on sovereign issues.

Fund Information

Inception Date 3 Jun 09 Fund Size Rp 755.78 bn **Fund Currency IDR** Type of Investment Fixed Income Valuation Daily Custodian Bank Citibank, NA Net Asset Value/Unit 3) Rp 2.314.09

- 1) Annualized and using compound method (for products more than one year since inception).
- 2) Benchmark: 75% Bloomberg Indonesia Bond Index (BINDO) + 25% Indonesia Deposit Insurance Corporation (IDIC) Rate
- 3) The Net Asset Value / Unit has calculated the costs, including fees related to transaction and transaction settlement as well as administration and recording.

Company Profile

DPLK Manulife Indonesia


Dana Pensiun Lembaga Keuangan (DPLK) Manulife Indonesia is a legal entity incorporated by PT Asuransi Jiwa Manulife Indonesia and has operated since 1994, managed by PT Asuransi Jiwa Manulife Indonesia. DPLK Manulife Indonesia is the one of Indonesia's largest DPLK provider for the joint venture company with the best

Manulife Indonesia

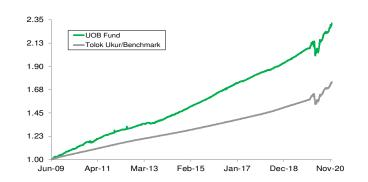
Established in 1985, PT Asuransi Jiwa Manulife Indonesia (Manulife Indonesia) is part of Manulife Financial Corporation Group, a Canadian financial services group that operates in Asia, Canada and the United States. Manulife Indonesia offers a wide range of financial services, including life insurance, accident and health insurance, investment and pension plans to individual customers and group clients in Indonesia. Through a network of more than 9,000 employees and professional agents spread across 25 sales offices, Manulife Indonesia serves more than 2 million customers in Indonesia.

PT Asuransi Jiwa Manulife Indonesia is registered and supervised by the Otoritas Jasa Keuangan (OJK). To learn more about Manulife Indonesia, follow us on Facebook, Twitter, Instagram, YouTube, or visit www.manulife.co.id.

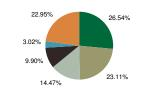
Risk Classification



Investment Package Graph



Top 5 Holdings



- ■SR011
- Obligasi Negara Republik Indonesia Seri FR0079
- Obligasi Negara Republik Indonesia Seri FR0045
- Obligasi Negara Republik Indonesia Seri FR0064
- Obligasi Negara Republik Indonesia Seri FR0078
- OTHERS

Investment Allocation

Portfolio per (30/11/20) Government Bond 70% - 80% Money Market 20% - 30%

Government Bond 78.80% Corporate Bond 0.00% Money Market 21.16%

Fund Statistic

Performance in IDR per (30/11/20)												
	1 mo	3 mo	6 mo	YTD	1 yr	3 yr ¹⁾	5 yr ¹⁾	Since Inception 1)				
UOB	1.85%	4.01%	9.34%	11.74%	11.85%	8.16%	7.65%	7.57%				
BM ²⁾	2.26%	3.71%	8.96%	10.76%	11.22%	6.87%	5.69%	4.98%				

1 vear = 365 days

Yearly Performance											
	2020-YTD	2019	2018	2017	2016	2015	2014	2013			
UOB	11.74%	6.80%	5.59%	5.85%	7.88%	7.80%	7.70%	4.19%			
BM 2)	10.76%	4.92%	4.73%	3.94%	3.94%	3.94%	3.81%	3.54%			









