📶 Manulife

FACT SHEET

INDORAMA MONEY MARKET FUND (IMMF)

JANUARY 2019

Investment Objective

Fund Information

Inception Date

Fund Currency

Custodian Bank

Type of Investment

Nett Asset Value/Unit 3)

Fund Size

Valuation

To achieve a high current income while ensuring capital preservation, maintaining a high degree of liquidity and minimizing investment risk.

9 Oct 14 Rp 53.18 bn

Money Market


Citibank, NA

IDR 1,393.58

IDR

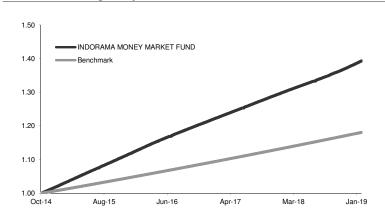
Dailv

Risk Classification



Risk classification is based on type of fund.

Investment Package Graph



Note

1) Annualized and using compound method (for products more than one year since inception).

2) Benchmark: 12-month rolling average of 1-month retail time deposit's interest rate of four banks (Danamon, Mandiri, HSBC, Standard Chartered).

3) The Net Asset Value / Unit has calculated the costs, including fees related to transaction and transaction settlement as well as administration and recording.

Company Profile

DPLK Manulife Indonesia

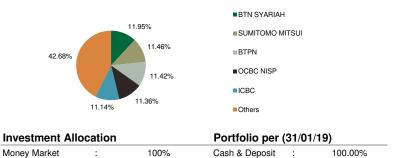
Dana Pensiun Lembaga Keuangan (DPLK) Manulife Indonesia is a legal entity incorporated by PT Asuransi Jiwa Manulife Indonesia and has operated since 1994, managed by PT Asuransi Jiwa Manulife Indonesia. DPLK Manulife Indonesia is the one of Indonesia's largest DPLK provider for the joint venture company with the best innovations and service.

Manulife

Manulife is a leading Canada-based financial services group with principal operations in Asia, Canada and the United States. Clients look to Manulife for strong, reliable, trustworthy and forward-thinking solutions for their most significant financial decisions. Our international network of employees, agents and distribution partners offers financial protection and wealth management products and services to millions of clients. We also provide asset management services to institutional customers. Our group of companies operates as Manulife in Canada and Asia and primarily as John Hancock in the United States.

Manulife Financial Corporation trades as 'MFC' on the TSX, NYSE and PSE, and under '945' on the SEHK. Manulife can be found on the Internet at manulife.com.

Top 5 Holdings



Fund Statistic

		Pe	erformanc	e in IDR p	oer (31/01	/19)		
	1 mo	3 mo	6 mo	YTD	1 yr	3 yr ¹⁾	5 yr ¹⁾	SI 1)
IMMF	0.71%	1.90%	3.61%	0.71%	6.80%	7.25%	n/a	7.99%
Bm ²⁾	0.36%	0.98%	1.97%	0.36%	3.94%	3.94%	n/a	3.93%
1 year = 30	65 days		Year	ly Perforr	nance			
	2019-YTD	2018	2017	2016	2015	2014	2013	2012
IMMF	0.71%	6.67%	7.00%	8.20%	9.69%	n/a	n/a	n/a
Bm ²⁾	0.36%	3.93%	3.93%	3.95%	3.93%	n/a	n/a	n/a

Disclaimer : This report is prepared on monthly basis by DPLK Manulife Indonesia, only for information purposes and not to be used as a sales offering or proposal. Although this report has been prepared meticulously, DPLK Manulife Indonesia does not guarantee its accuracy, sufficiency or completeness, and is not responsible for any consequences arising from any actions which are based on the information stated herein. Investments in capital market instruments are subject to various risks which include, but not limited to, market risk, credit risk, interest rate risk, exchange rate risk (particularly in Fund which has allocation in offshore investment instruments in different currencies than the Fund's currency), liquidity risk and other risks which could result in performance volatility. Therefore, the performance of this Fund is not guaranteed, the unit price of each Fund may go up or down and past performance does not necessarily indicative of future performance.