

FACT SHEET

GRO DANA SYARIAH DKPK (GDSD)

JAN 2024

Investment Objective

To achieve a high current income while ensuring capital preservation, maintaining a high degree of liquidity and minimizing investment risk in accordance with the Sharia principles to suit the values and teachings of Islam.

Fund Information

Nett Asset Value/Unit 3)

 Inception Date
 :
 11 Apr 00

 Fund Size
 :
 Rp 119.71 bn

 Fund Currency
 :
 IDR

 Type of Investment
 :
 Money Market

 Valuation
 :
 Daily

 Custodian Bank
 :
 Citibank, NA

Note

1) Annualized and using compound method (for products more than one year since inception).

IDR 5,577.40

- 2) Benchmark: Average 3-month mudharabah deposit's revenue sharing.
- 3) The Net Asset Value / Unit has calculated the costs, including fees related to transaction and transaction settlement as well as administration and recording.

Company Profile

DPLK Manulife Indonesia


Dana Pensiun Lembaga Keuangan (DPLK) Manulife Indonesia is a legal entity incorporated by PT Asuransi Jiwa Manulife Indonesia and has operated since 1994, managed by PT Asuransi Jiwa Manulife Indonesia. DPLK Manulife Indonesia is the one of Indonesia's largest DPLK provider for the joint venture company with the best innovations and service.

Manulife Indonesia

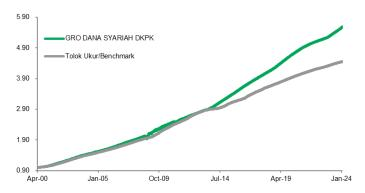
Established in 1985, PT Asuransi Jiwa Manulife Indonesia (Manulife Indonesia) is part of Manulife Financial Corporation Group, a Canadian financial services group that operates in Asia, Canada and the United States. Manulife Indonesia offers a wide range of financial services, including life insurance, accident and health insurance, investment and pension plans to individual customers and group clients in Indonesia. Through a network of almost 11,000 employees and professional agents spread across more than 30 sales offices, Manulife Indonesia serves around 2 million customers in Indonesia.

PT Asuransi Jiwa Manulife Indonesia are licensed and supervised by the Otoritas Jasa Keuangan (OJK). To learn more about Manulife Indonesia, follow us on Facebook, Twitter, Instagram, YouTube, or visit www.manulife.co.id.

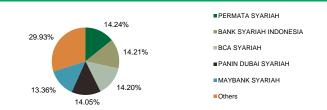
Risk Classification



Investment Package Graph



Top 5 Holdings



Investment Allocation Portfolio per (31/01/24)

Money Market	:	100%	Cash & Deposit	:	100.00%
--------------	---	------	----------------	---	---------

Fund Statistic

Performance in IDR per (31/01/24)											
	1 mo	3 mo	6 mo	YTD	1 yr	3 yr ¹⁾	5 yr ¹⁾	Since Inception 1)			
GDS	0.56%	1.50%	2.87%	0.56%	5.61%	4.22%	5.16%	7.48%			
Bm ²⁾	0.22%	0.63%	1.28%	0.22%	2.85%	2.97%	3.45%	6.47%			
1 year = 365 days											
Yearly Performance											
	2024-YTD	2023	2022	2021	2020	2019	2018	2017			
GDS	0.56%	5.51%	3.15%	3.89%	6.00%	7.49%	6.44%	6.51%			
Bm ²⁾	0.22%	2.90%	2.71%	3.36%	3.96%	4.51%	4.37%	5.79%			

Disclaimer: This report is prepared on monthly basis by DPLK Manulife Indonesia, only for information purposes and not to be used as a sales offering or proposal. Although this report has been prepared meticulously, DPLK Manulife Indonesia does not guarantee its accuracy, sufficiency or completeness, and is not responsible for any consequences arising from any actions which are based on the information stated herein. Investments in capital market instruments are subject to various risks which include, but not limited to, market risk, credit risk, interest rate risk, exchange rate risk (particularly in Fund which has allocation in offshore investment instruments in different currencies than the Fund's currency), liquidity risk and other risks which could result in performance volatility. Therefore, the performance of this Fund is not guaranteed, the unit price of each Fund may go up or down and past performance does not necessarily indicative of future performance.









